Concord Two Door Vanity



Specifications

MDF square panel doors fronts

Full frame design

1/2" plywood sides

Concealed adjustable hinges

Satin nickel hardware included

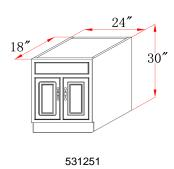
Cam-lock connectors for fast & easy assembly

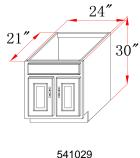
Vanity top sold separately

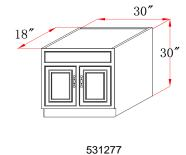
Durable White Gloss Finish

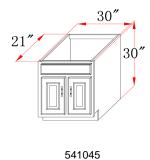


Dimensions









Warranty & Compliances

Warranty Limited 1 year warranty

California 93120 Compliant



Order Codes & Finishes/Colors

24"w x 18"d x 30"h	531251
24"w x 21"d x 30"h	541029
30"w x 18"d x 30"h	531277
30"w x 21"d x 30"h	541045

Type:
Job:
Order Code:
Approvals:

Design House reserves the right to make changes in materials, specifications & models at any time. Design House also reserves the right to discontinue product without notice or obligation.