DELAVAN Entry 2W



Specifications

Latch Type 2-Way Latch

Door Prep Cross bore 2-1/8" dia (54mm). Edge bore 1" dia

(25mm)

BacksetAdjustable to 2-3/8" or 2-3/4"Door Thickness1-3/8" - 1-3/4" door standard

Cylinder 5-pin High Security - removable core

Faceplate 1" x 2-1/4" radius corner. (square corner & 6W or

drive-in also available)

Strike Standard radius corner. Other options available.

Bolt Full 1/2" throw. Nickel plated.

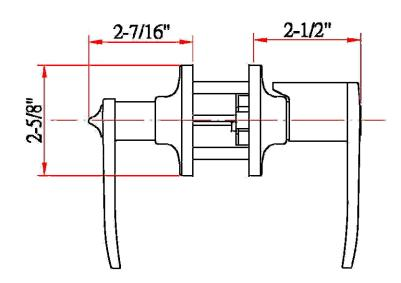
Door Handing Non-handed. Reversible for Left or Right hand doors.

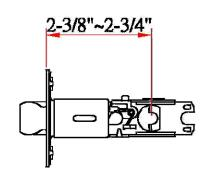
Keyway KW1

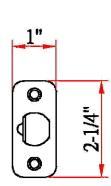
Keyed Alike KA4 - 4 entries keyed alike



Dimensions







Warranty & Compliances

Warranty Limited Lifetime Mechanical / 5 year Finish

ANSI/BHMA Meets ANSI Grade 3 specification

UL UL Listed for use on fire doors (up to 3 hours)





Order Codes

Oil Rubbed Bronze (US10B)

Box Pack

Satin Nickel (US15) 702373

702332



Type:

Job:

Order Code: Approvals:

Design House reserves the right to make changes in materials, specifications & models at any time. Design House also reserves the right to discontinue product without notice or obligation.