SCROLL Passage Lever



Specifications

2-Way Latch & Universal Latch available **Latch Type Door Prep** Cross bore 2-1/8" dia (54mm). Edge bore 1" dia

(25mm)

Backset Adjustable to 2-3/8" or 2-3/4" **Door Thickness** 1-3/8" - 1-3/4" door standard

Cylinder

1" x 2-1/4" radius corner. (Square and drive-in also **Faceplate**

available on Universal)

Strike Standard radius corner . Other options available.

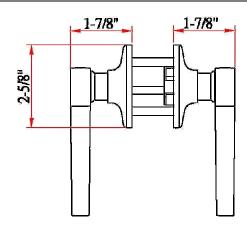
Full 1/2" throw. Nickel plated. **Latch Bolt**

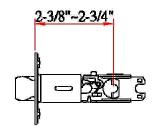
Door Handing Non-handed. Reversible for Left or Right hand doors.

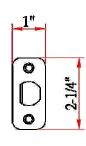
Keyway **Keyed Alike**



Dimensions







Warranty & Compliances

Warranty Limited Lifetime Mechanical / 5 year Finish

ANSI/BHMA Meets ANSI Grade 3 specification

ADA N/A UL N/A







Order Codes

Box Pack	2W	Universal	
Satin Nickel (US15)	781831	740365	TRUMMATCH
Polished Brass (US3)	783035	740357	TRUMMATCH
Oil Rubbed Bronze (US10B)	791624	740373	TRUMMATCH
Antique Brass (US5)	755074	755116	TRUMATCH

View Pack

Satin Nickel (US15) 784736 Polished Brass (US3) 782706 754812 Oil Rubbed Bronze (US10B) 750695 Antique Brass (US5) 755025

Type: Job:

Order Code: Approvals:

Design House reserves the right to make changes in materials, specifications & models at any time. Design House also reserves the right to discontinue product without notice or obligation.